## **SEL-TMU**

## TiDL® Merging Unit



# A simple remote data acquisition device for SEL TiDL systems

- Digitizes analog signals from primary equipment and transmits them via fiber to an SEL Time-Domain Link (TiDL) technology relay.
- Shares data with up to four TiDL relays, reducing the overall device count.
- Requires no user settings, reducing maintenance and operation costs.
- Provides robust self-monitoring, increasing TiDL system availability.
- Can be applied in customized topologies to match various applications, making expansion easy.



## **Key Features**

#### TiDL Remote Data Acquisition Device

In a TiDL technology digital secondary system, an SEL-TMU is placed in the yard close to the primary equipment and digitizes discrete I/O signals and analog data, such as voltages and currents. These data are then transported over point-to-point fiber-optic cables to an SEL TiDL relay in the control house. The SEL-TMU data stream is automatically and independently synchronized to each connected SEL TiDL relay, eliminating the need for an external time source.

#### **Data-Sharing Capabilities**

An SEL-TMU can communicate with as many four TiDL relays over direct fiber-optic connections without the need for a network switch. This data-sharing capability gives you flexibility on how to best design protection for your system and makes installations more economical by reducing the device count. The multiple point-to-point connections also make expansion easy.

#### **Increased Security**

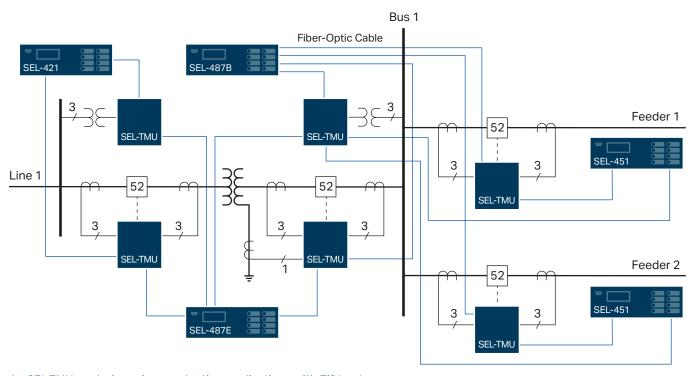
The SEL-TMU communicates directly with the SEL TiDL relays by using a nonroutable protocol and does not offer interactive remote user access. These features increase security, reduce complexity, and reduce the associated compliance costs in a distributed remote data acquisition system.

#### Rapid Commissioning

With no user settings and no microcontroller, the SEL-TMU is easy to deploy and manage long-term. Pluggable, self-shorting CT connections increase personnel safety by providing an additional layer of protection and make swapping connections between SEL-TMU devices quick and easy.


#### **Robust Self-Monitoring**

The SEL-TMU provides robust self-monitoring to detect an out-of-tolerance condition within the device. If an out-of-tolerance condition occurs, the SEL-TMU takes appropriate action (e.g., disables outputs on a detected failure to avoid spuriously tripping a breaker) and then alerts the connected TiDL relays.




An SEL-TMU works in various protection applications with TiDL relays.

## **Product Overview**



The LED interface indicates the status of each port and the overall hardware health.

Small form-factor pluggable (SFP) fiber ports allow the SEL-TMU to communicate with up to four TiDL relays.



## **TiDL System Configuration**

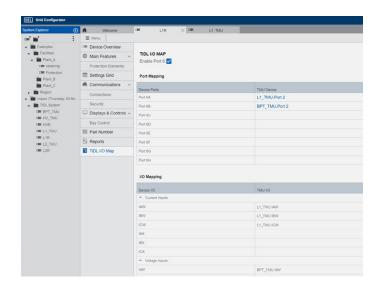
Quickly create, manage, and deploy TiDL devices using SEL Grid Configurator.

#### **Customized Topologies**

Use Grid Configurator to configure and commission custom TiDL topologies to fit each application. The software maps SEL-TMU I/O to the local I/O of the TiDL relay and verifies all connections and hardware, making commissioning quick and easy.

#### **Custom Aliases**

While programming your topologies, you can give customized names to SEL-TMU I/O quantities (e.g., the physical location of the unit or company nomenclature) to make the mapping configuration more intuitive.



## **Specifications**

General	
AC Current Inputs (as many as 8)	1 A/5 A
AC Voltage Inputs (as many as 4)	300 Vrms continuous, 600 Vrms for 10 seconds
Binary Inputs (Universal; 16 total)	Sampling rate: 10 kHz Rated voltage range: 24–250 Vdc Operational voltage range: 0–300 Vdc
Binary Outputs (7 total)	Update rate: ≤2 ms  Rated voltage range: 24-250 Vdc  Operational voltage range: 0-300 Vdc  Operating Time—Standard Form A and Form C Binary Outputs  Pickup: ≤6 ms; dropout: ≤6 ms  Operating Time—High-Speed, High-Current Interrupting Binary Outputs  Pickup: ≤10 µs; dropout: ≤6 ms
Communications Protocol	SEL T-Protocol
Power Supply	48-250 Vdc/100-240 Vrms
Operating Temperature Range	-40° to +85°C (-40° to +185°F)

### **SEL** SCHWEITZER ENGINEERING LABORATORIES

Making Electric Power Safer, More Reliable, and More Economical +1.509.332.1890 | info@selinc.com | selinc.com

